HumaFIA

Accurate results on-the-spot

- > Earlier disease detection by time-resolved fluorescence Immunoassay technology
- > Streamline operations by workflow management for multi-throughput
- > Comprehensive testing options with a wide range of biomarkers





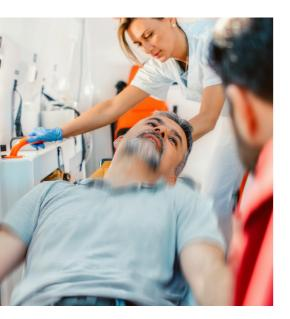


On-the-spot testing

Why is there an increasing demand for on-the-spot-testing?

The reasons for the increasing demand are the aging of the population and an unhealthy lifestyle. Both aspects result in an increasing demand for cardiac markers, chronic disease management and the control of related inflammations. Appropriate therapies require accurate and timely diagnoses. Methods reducing pre-analytics and avoiding sample transport to a central lab allow for faster patient management.

On-the-spot testing – fast results on easy-to-use analyzers



Where is on-the-spot testing needed?

Solutions require easy-to-use devices, preferably working with whole blood, that provide results within minutes. This is needed in emergency centers in cases of chest pain or cardiac distress, but also in health care posts, physicans' offices and hospital wards.


In more remote areas, this principle is inherent. Here, the prompt initiation of therapy based on a diagnostic result is of even greater importance. Patients who travel long distances to a health post must get the diagnosis on the day of their visit.

On-the-spot testing - diagnostics carried out where the patient is without the need to transport samples

Can on-the-spot testing provide accurate results?

Yes, the new time-resolved immunoassay technology is comparable to a chemiluminescence assay, but available via small, handheld devices.

On-the-spot results – an attractive alternative



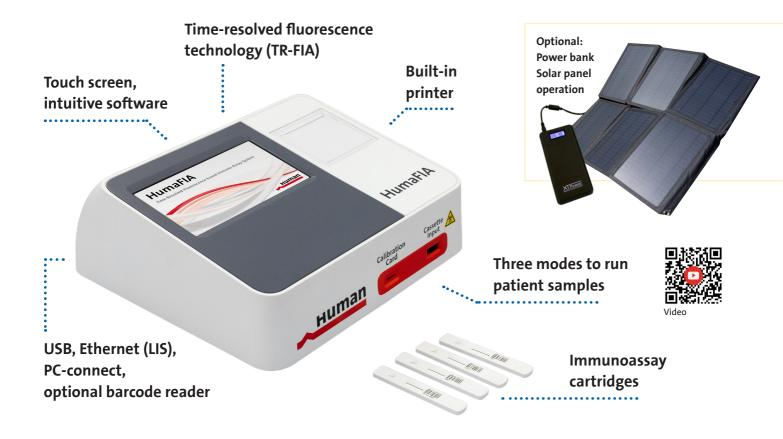
Is a single test cartridge cost-efficient?

Contrary to the common belief that cartridge-based tests are expensive, there are actually significant cost advantages when taking into account the high initial cost of large analyzers, maintenance and depreciation. But the biggest advantage of cartridge-based assays is efficiency: there are no left-over reagents to be disposed of when the throughput is low and the open-vial stability has expired.

You pay only for what you need!

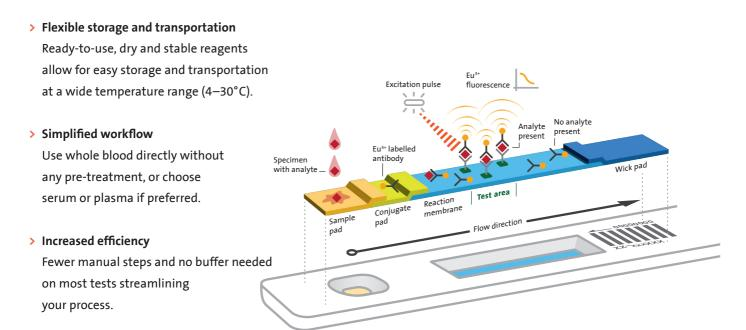
HumaFIA

Semi-automated fluorescence immunoassay system



Fluorescence immunoassays

Immunoassays are very **specific**, by selection of the analyte with a perfectly matching antibody, and very **sensitive**, as the antibody is labeled by the superior europium fluorochrome, which is **quantitatively** captured in the test area for TR-FIA measurement.



Time-resolved technology (TR-FIA)

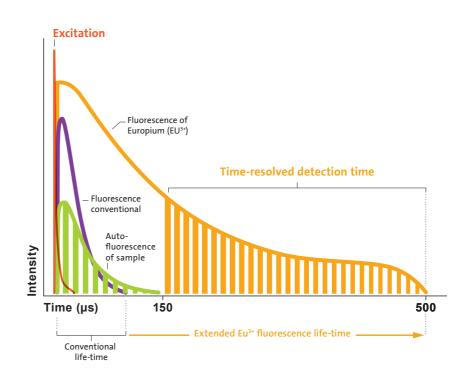
The time-resolved fluorescence immunoassay are comparable to chemiluminescence assays. Fluorescence of europium Eu³⁺ chelates supports new strategies to avoid background noise.

Autofluorescence emission occurs immediately after the excitation pulse, which is when conventional fluorescent dyes emit. In conventional methods, autofluorescence always contributes to background noise.

Eu³+ shows an extended fluorescence lifetime. During the prolonged fluorescence, autofluorescence has already completely decayed.

This enables very sensitive tests with a low limit of detection (LOD), also in whole blood samples containing auto-fluorescent red blood cells.

Fast reading – one fluorescence cycle requires only 0.5 ms.



Highlights of HumaFIA

Fast, accurate and easy-to-use

- Excellent usability thanks to automatic sample-type recognition
- Auto quality check with incubation monitoring and LOT verification
- > Workflow management allows a test to be run every 20 seconds.
- > Auto pre-dilution factor to extend the measuring range
- Easy testing by using whole blood, serum or plasma
- Lab-free calibration by sample-type specific calibration on card

Three modes to run patient samples



Standard sample Automatic reading after incubation inside analyzer

One Test every 1.5 to 15 min. parameterdependent









Fast sample
Automatic
incubation start/
stop timing, by
work-flow
management

One test every 20 seconds.









STAT sampleFlexible testing, incubation outside

Reading <3 sec.





Incubation time check





Comprehensive testing options

The HumaFIA platform offers a diverse range of biomarkers for cardiac, inflammatory, and autoimmune diseases. Experience enhanced diagnostic precision: benefit from the high sensitivity of Troponin I with a linearity range starting as low as 0.02 ng/ml and enjoy rapid results with an exceptionally short CRP incubation time of only 1.5 minutes.

Parameter (25 tests)	REF	Linearity	Time to result	Indication
Troponin I	16090/35	0.02 – 40 ng/ml	15 min.	Cardiac, Acute myocardial infarction
NT-proBNP	16090/30	100 – 20,000 pg/ml	15 min.	Cardiac, Heart failure
D-Dimer	16090/50	20 – 4,400 ng/ml	15 min.	Coagulation, Cardiac
CRP	16090/20	0.5 – 200 mg/l	1.5 min.	Inflammation, Rheumatoid Arthritis
PCT	16090/25	0.05 – 50 ng/ml	12 min.	Sepsis, Inflammation
IL-6	16090/70	3 – 2,000 pg/ml	15 min.	Sepsis, Inflammation
Ferritin	16090/85	5 – 1,000 ng/ml	12 min.	Anemia
Anti-CCP	16090/65	5 – 200 U/ml	10 min.	Rheumatoid Arthritis
RF	16090/60	10 – 200 IU/ml	10 min.	Rheumatoid Arthritis
ASO	16090/80	50 – 600 IU/ml	10 min.	Infection
TSH, fT3, fT4, Vitamin-D), HbA1c and 3in1	 (-МВ	in development	

Ensure compliance and quality with daily controls

Stay accreditation-ready by performing regular daily controls to ensure reliable and accurate testing.

Accreditation is crucial as it guarantees quality, credibility and compliance.

	REF
Troponin I	16090/36
NT-proBNP	16090/31
D-Dimer	16090/51
CRP	16090/21
PCT	16090/26
IL-6	16090/71
ASO, RF, anti-CCP, TSH, fT3, fT4, HbA1c and Vitamin-D	in development



HumaFIA

Specifications and ordering information

Product	Description	REF	
HumaFIA	Multi-language	EN, ES, FR, more on demand	16090
	Display	7"	
	Dimensions	450 × 380 × 220mm (WxDxH)	
	Weight	4.2kg	
	Connectivity	4 USB, LAN LIS bi-directional,	
		RS-232 with PC-connect	
	Data storage	10,000 results	
	Environment	Operating temperature 18 – 28°C,	
		Relative humidity non-condensing 20 – 90%,	
		Air pressure 86–106kPA	
	Power	100 – 240V, 50/60Hz, 1.5A max./12V,	
		4A max.	
Standard Cartridge	Service tool	5-level optical system check	16090/510
Printer paper	5 rolls	57 × 45mm, 25m each	18144/5
Power Bank	73Wh	20,010mAh	18250/70
Solar Panel	36W	USB connection, 86×62cm (open)	18250/73



Your local distribution partner



